## SPATIAL MULTIPLEXING OFDM/OQAM SYSTEMS WITH TIME REVERSAL TECHNIQUE

### Ilhem Blel and Ridha Bouallegue

Innov'Com Laboratory Higher School of Communications, University of Carthage, Tunis, Tunisia

### **ABSTRACT**

Orthogonal Frequency Division Multiplexing with Offset Quadrature Amplitude Modulation (OFDM/OQAM) is a multicarrier modulation scheme that can be considered as an alternative to the conventional Orthogonal Frequency Division Multiplexing (OFDM) with Cyclic Prefix (CP) for transmission over multipath fading channels. In this paper, we investigate the combination of the OFDM/OQAM with Multiple Input Multiple Output (MIMO) system with Time Reversal (TR) technique.

TR can be viewed as a precoding scheme which can be combined with OFDM/OQAM and easily carried out in a MIMO context using spatial data multiplexing.

We present the simulation results of the performance of OFDM/OQAM system in SISO case compared with the conventional CP-OFDM system and the performance of the combination MIMO-OFDM/OQAM with TR compared to MIMO-CP-OFDM. The performance is derived by computing the Bit Error Rate (BER) as a function of the transmit signal-to-noise ratio (SNR).

### **KEYWORDS**

OFDM/OQAM, MIMO, Spatial Data Multiplexing, Time Reversal.

### 1. INTRODUCTION

The use of radio communication systems with multiple transmit and receive antennas also referred to as MIMO system can be used to increase capacity. Because of the time-dispersion that occurs in radio mobile communications, the MIMO channel is frequency selective.

OFDM presents the property to convert such a frequency selective MIMO channel into a set of parallel frequency flat MIMO channels. This makes CP-OFDM a suitable scheme to be associated with MIMO.

Standards such as IEEE802.11a have already implemented the CP-OFDM. Other standards like IEEE802.11n combine CP-OFDM and MIMO in order to increase the bit rate and to provide a better use of the channel spatial diversity.

DOI: 10.5121/ijwmn.2015.7103 43

Nevertheless, CP-OFDM technique causes a loss of spectral efficiency due to the CP as it contains redundant information. Moreover, the rectangular prototype filter used in CP-OFDM has poor frequency localization which makes it difficult for CP-OFDM systems to respect stringent specifications of spectrum masks.

To overcome these drawbacks, OFDM/OQAM was proposed as an alternative approach to CP-OFDM. Indeed, OFDM/OQAM does not need any CP, and it furthermore offers the possibility to use different time-frequency well localized prototype filters such as Isotropic Orthogonal Transform Algorithm (IOTA). One of the characteristics of OFDM/OQAM is that the demodulated transmitted symbols are accompanied by interference terms caused by the neighboring transmitted data in time-frequency domain. The presence of this interference is an issue for some MIMO schemes and until today their combination with OFDM/OQAM remains an open problem.

Some interesting researches [1] [2] [3] propose a modification in the conventional OFDM/OQAM modulation by transmitting complex QAM symbols instead of OQAM ones. This proposal allows to reduce considerably the inherent interference but at the expense of the orthogonality condition. Indeed, the data symbol and the inherent interference term are both complex.

The main objective of this paper is to analyze and study the combination of OFDM/OQAM technique with spatial data multiplexing MIMO system using Time Reversal approach.

Firstly experimented in acoustics and ultrasound domains [7] [8] [9], Time Reversal (TR) has also received attention recently for wireless communications [10] [11] [12]. Owing to its inherent time and spatial focusing properties, TR is now studied as a solution for future green wireless communications [12]. Its time focusing property allows having low intersymbol interferences (ISI) at the receiver side.

In fact, TR was highlighted to be suitable for MISO systems as it is simple prefiltering techniques for any number of transmit antennas and leads to low complexity receivers [13]. Moreover, it reduces the delay spread of the channel [14]. However, to achieve good performance in terms of delay spread reduction and spatial focusing TR must be realized either over a large frequency bandwidth or with multiple antennas [15].

Multicarrier systems such as OFDM are commonly used to deal with time-dispersive channels and can be combined with TR to accommodate any residual intersymbol interference.

The combination of TR and OFDM has recently been studied in [11] [12] and has been proven to allow designing of simple and efficient MISO-OFDM systems [16] [17].

This paper is organized as follow: In section II we describe the OFDM/OQAM modulation scheme in SISO case, and we demonstrate that the introduction of appropriate pulse shaping can efficiently fight time and frequency distortions caused by the channel. In section III we present the combination of OFDM/OQAM with multiple transmit antennas and using TR technique. In section IV we provide simulation results, and finally we give the general conclusions in section V.

### 2. SINGLE-INPUT SINGLE-OUTPUT OFDM-OQAM

The OFDM/OQAM signal in baseband and discrete time for M subcarriers can be expressed, at time kTs, as follows:

$$S_{\text{OFDM/OQAM}}[k] = \sum_{m=0}^{M-1} \sum_{n=-\infty}^{+\infty} a_{m,n} \underbrace{f[k-n\frac{M}{2}] e^{j\frac{2\pi}{M} m(k-\frac{LF-1}{2})} e^{j\varphi_{m,n}}}_{f_{m,n}[k]} \tag{1}$$

Where Ts denotes the sampling period,  $a_{m,n}$  are the real coefficients, f is a prototype filter of

Length  $L_F$  and  $\phi_{m,n}$  denotes a phase term selected for example equal to  $\frac{\pi}{2}(m+n).$ 

Thus, the OFDM/OQAM modulation overcomes the presence of a guard interval or cyclic prefix thanks to a judicious choice of the prototype filter modulating each subcarrier signal which enables well localization in time and frequency, and which verifies the constraint of real orthogonality between subcarriers resulting in:

 $\Re\big\{\langle f_{m,n},f_{m',n'}\rangle\big\} = \Re\big\{\sum_{k=-\infty}^{+\infty}f_{m,n}[k]f^*_{m',n'}[k]\big\} = \delta_{m,n}\delta_{m',n'}. \text{ Where } \langle g,h\rangle \text{ denotes the scalar product between g and h. The scalar product } \langle f_{m,n},f_{m',n'}\rangle \text{ is a pure imaginary number for } (m,n)\neq (m',n'). \text{ In the following description we use for simplicity the following notation: } \langle f\rangle_{p,q}^{m,n} = -j\langle f_{m,n}f_{p,q}\rangle.$ 

The prototype filter has to satisfy the orthogonality conditions or at least must be nearly orthogonal. It can be derived directly in continuous-time, as it is the case for instance in [18] with the IOTA filter.

Naturally, the resulting prototype filter has to be truncated and discretized to be implemented. The IOTA prototype filter used in this paper is of length L = 4M and it is denoted by IOTA4.

Prototype filters can also be directly derived in discrete time with a fixed length [19]. This is the case of the time frequency localization (TFL) [19] prototype filter. In this paper, it is taken of length L = M and denoted by TFL1.

The block diagram in Figure 1 illustrates our OFDM/OQAM transmission scheme in SISO case. The pre-modulation steps corresponds to a single multiplication by an exponential which argument depends on the phase term  $\Phi$ m,n and on the prototype length . The polyphase block contains the coefficients of the prototype filter. At the receiver side the dual operation are carried out that, at the end taking the real part of the post-demodulator output, allows us to exactly recover the transmitted symbols in the case of a distortion-free channel.

However, in the general case, the propagation channel breaks the real orthogonality condition thus equalization must be performed at the receiver side to restore this orthogonality. Let us consider a channel  $h(t,\tau)$  that can also be represented by a complex-valued number  $H_{m,n}^{(c)}$  for subcarrier m at symbol time n. At the receiver side, the received signal is the summation of the  $S_{OFDM/OOAM}$  signal convolved with the channel impulse response and of a noise component.

For a locally invariant channel, we can define a neighborhood, denoted  $\Omega_{\Delta m,\Delta n}$  around the (m,n) position, with  $\Omega_{\Delta m,\Delta n} = \left\{ (p,q), |p| \leq \Delta m, |q| \leq \Delta n \left| H_{m+p,n+q}^{(c)} \right| \approx H_{m,n}^{(c)} \right\}$ 

And we also define 
$$\Omega^*_{\Delta m,\Delta n} = \Omega_{\Delta m,\Delta n} - \{(0,0)\}$$

Indeed, despite the use of a prototype filter well localized in time and frequency, OFDM/OQAM modulation produced by building an imaginary term of intrinsic interference. For a SISO system, after transmission over a frequency selective channel and additive noise terms noted , the demodulated signal can be written as:

$$y_{m,n} = H_{m,n}^{(c)} \left( a_{m,n} + j a_{m,n}^{(i)} \right) + J_{m,n} + \eta_{m,n}$$
 (2)

 $H_{m,n}^{(c)}$  denotes the value of the complex channel on subcarrier m at time n,  $\eta_{m,n}$  denotes the noise component at time n and subcarrier m,  $ja_{m,n}^{(i)}$  is a purely imaginary term of intrinsic interference affecting the symbol  $a_{m,n}$  and dependent on its neighbors symbols at time n given by:

$$a_{m,n}^{(i)} = \sum_{(p,q) \in \Omega_{\Delta m, \Delta n - (0,0)}} a_{m+p,n+q} \langle f \rangle_{p,q}^{m,n}$$
(3)

And with 
$$\langle f \rangle_{p,q}^{m,n} = -j \langle f_{m,n} f_{p,q} \rangle$$
.

 $J_{m,n}$ , the interference term created by the data symbols outside  $\Omega_{\Delta m,\Delta n}$ , given by [20]:

$$J_{m,n} = j \sum_{(p,q) \notin \Omega_{\Delta m,\Delta n}} a_{m+p,n+q} H_{m+p,n+q}^{(c)} \langle f \rangle_{p,q}^{m,n} \tag{4}$$

It can be shown that, even for small size neighborhoods, if the prototype functions is well localized in time and frequency,  $J_{m,n}$  becomes negligible when compared to the noise term  $\eta_{m,n}$ . Thus the received signal can be approximated by:

$$y_{m,n} \approx H_{m,n}^{(c)} \left( a_{m,n} + j a_{m,n}^{(i)} \right) + \eta_{m,n}$$
 (5)

Based on this approximation, various techniques can then be considered at the receiver side to

remove the intrinsic interference term  $ja_{m,n}^{(i)}$  in case of a SISO system.

If the channel is known at the receiver side, the estimate of the real transmit symbol can be easily obtained by a simple ZF or MMSE [21] equalization as:

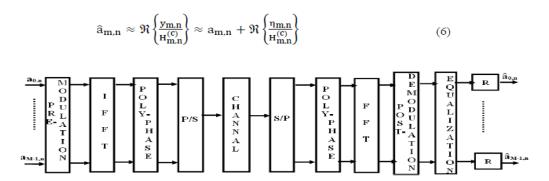


Figure.1. OFDM/OQAM transmission scheme in SISO case

# 3. SPATIAL MULTIPLEXING OFDM/OQAM WITH TIME REVERSAL

Some works [1][2][3] show that when combining OFDM/OQAM with MIMO techniques, the presence of the interference term causes problems and makes the detection process very hard if not impossible.

In this section, we shall propose a new spatial multiplexing OFDM/OQAM scheme in order to get rid of the inherent interference term. Indeed, we will apply the time reversal technique on the outside of the OFDM/OQAM modulator on each transmission antenna.

TR principles are presented in detail for acoustic and electromagnetic waves in [12] and [13] respectively. Applied to wireless communications, TR consists in prefiltering the signal with the time reversed and conjugated version of the channel impulse response (CIR) between transmit and receive antennas. Without loss of generality, such an operation can be represented in discrete time domain as depicted in Figure 2. In this figure, c[1] is the transmit shape filter, h[1] the

discrete complex-baseband CIR,  $h^*[-1]$  the time reversal filter, and c[1] the so-called equivalent channel obtained by convolving [1] and  $h^*[-1]$ .

Consequently, in the time domain, c[1] is made of a central peak of high amplitude and some side lobes. For rich propagation environments, a time focusing effect is obtained as the channel autocorrelation peak is getting sharper and narrower and as side lobes are reduced. In other words, TR leads to time dispersion compression, here by reducing the ISI occurring between symbols [14].

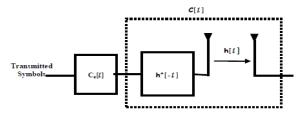


Figure.2. Transmission with Time Reversal technique

If time focusing is sufficiently strong for a given symbol duration, the receiver could merely be reduced to a threshold detector. Nevertheless, for systems exploiting a restricted bandwidth or a limited number of transmit antennas, residual ISI can be efficiently treated through multicarrier approach. The TR and multicarrier approaches can be viewed as complementary and compatible processes applied on the signal before transmission, the former trying to compress the channel time dispersions and the latter accommodating with the residual ISI.

In some preliminary work [16] [17], it has been demonstrated that TR can be applied in an OFDM system either in the time or in the frequency domain. For both implementations, the achieved performance is equivalent.

On that basis, applying TR to an OFDM/OQAM signal amounts to precoding the symbols on each subcarrier by the conjugated channel coefficients. These channel coefficients are obtained from the frequency version of the CIR through a Fourier transform.

More precisely, we proposes to transmit OFDM/OQAM symbols associated with a transmit antenna on an equivalent channel resulting from the convolution of the TR prefilter and the CIR. Let us suppose that the transmission channel is a frequency selective channel consisting of L paths. We denote  $\mathbf{h} = (h_0, h_1, ..., h_{L-1})$  the vector of the complex channel coefficients. In

the following description, are used indifferently channel coefficients, the temporal impulse response or its Z transformation to describe and qualify the transmission channel. These various representations are equivalent. It will be the same for the TR prefilter.

These coefficients are distributed according to a centered Gaussian distribution. The transform in Z of the impulse response h(t) of the transmission channel is H(z).

The time reversed from the transmission channel has as a transform and  $\widehat{H}^*(\mathbb{Z}^{-1})$  its impulse

International Journal of Wireless & Mobile Networks (IJWMN) Vol. 7, No. 1, February 2015 response is h\*(-t).

The equivalent channel seen by OFDM/OQAM modulation in frequency domain is thus:

$$\text{C}(\text{exp }(\text{jw})) = \underbrace{\sum_{l=0}^{L-1} \lVert h_l \rVert^2}_{c_0} + 2 \sum_{k \not\equiv l} \Re(h_k h_l^*) \cos \bigl( (k-l) w \bigr) - \Im(h_k^* h_l) \sin \left( (k-l) w \right) ) \quad \text{(7)}$$

The equivalent channel is thus a symmetric conjugate channel which central path c0 is a real coefficient. It also appears, in light of the above equations, that because of the symmetry of the coefficients of the equivalent channel, its transform C(z) is a real function. It will be noted that this reasoning is valid for a discrete or continuous representation of the considered channel. This means that the constraint of real orthogonality between the subcarriers verified by the prototype filter is advantageously verified after passing through this equivalent channel since its equivalent frequency response filter is real, even if the transmission channel associated with each antenna is complex. This avoids the generation of an intrinsic interference term purely imaginary difficult to remove such as that generated for a modulation OFDM/OQAM state of the art.

The diagram in Figure 3 illustrates the principal steps of Spatial Data Multiplexing MIMO-OFDM/OQAM transmission scheme with TR technique. In this paper, we consider the MIMO system with two antennas.

Indeed a sequence of bits is transformed into a sequence of real symbols of QAM constellation. Real symbols are then distributed over M subcarriers and two antennas in a step of serial-parallel conversion, so as to form OFDM/OQAM symbols in the frequency domain for each transmit antenna. There is a real symbol anm associated with the subcarrier m at time n. The spatial multiplexing is physically done owing to a simple serial to parallel (S/P) converter having Tx outputs corresponding to the Tx transmitting antennas.

Then, for each Txj antenna, j=1,2, the OFDM/OQAM symbols forming coded OFDM/OQAM multicarrier signal S(j) are filtered by a TRj prefilter defined from an estimate transmission channel.

The vector of the coefficients of the TRj prefilter for the transmit antenna Txj are given by:  $h^{TR(j)} = (\hat{h}_{L-1}^{(j)}, \hat{h}_{L-2}^{(j)}, ..., \hat{h}_{0}^{(j)})^* \text{ where } \hat{h}^{(j)} = (\hat{h}_{0}^{(j)}, \hat{h}_{1}^{(j)}, ..., \hat{h}_{L-1}^{(j)}) \text{ is the estimated coefficients of the propagation channel between the transmit antenna Txj and the reception antenna Rx. The resulting multicarrier signal for each antenna is noted:$ 

$$\mathbf{x}^{(j)} = \mathbf{s}^{(j)} \otimes \mathbf{h}^{\mathsf{TR}(j)} \tag{8}$$

Multicarrier filtered signals x(j) are then transmitted over the propagation channel via their respective transmit antennas.

Figure 4 illustrates the principal steps of an Spatial Data Multiplexing MIMO-OFDM/OQAM reception scheme where the received signal equal to the sum of the received signals from each transmit antenna is:

International Journal of Wireless & Mobile Networks (IJWMN) Vol. 7, No. 1, February 2015

$$y' = \sum_{i=1}^{N} x^{(i)} \otimes h^{(i)} + \eta$$
 (9)

Where  $\eta$  denotes an additive white Gaussian noise.

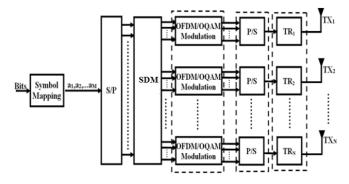


Figure.3. Spatial Data Multiplexing MIMO-OFDM/OQAM transmission

The multicarrier signal y', as depicted in Figure 4, are distributed in a serial-parallel conversion of M subcarriers, and then an FFT operation is applied to demodulate OFDM/OQAM symbols.

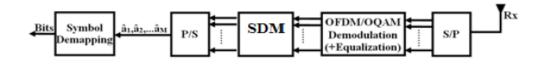


Figure.4. Spatial Data Multiplexing MIMO-OFDM/OQAM reception scheme

We note H<sup>R</sup> the equivalent channel obtained by convolution of h<sup>TR</sup> and h.

The symbols obtained after FFT transformation for each subcarrier m at nT and (n+1)T times are given by the following equations:

$$\begin{split} \dot{y_{m,n}} &= H_{m,n}^{R(0)} a_{m,n} + H_{m,n}^{R(1)} a_{m,n+1} + \eta_{m,n} \\ \dot{y_{m,n+1}} &= H_{m,n+1}^{R(0)} a_{m,n+1} + H_{m,n+1}^{R(1)} a_{m,n} + \eta_{m,n+1} \end{split} \tag{10}$$

Where  $\eta_{m,n}$  and  $\eta_{m,n+1}$  denote the components of the additive white Gaussian noise for the carrier m at time nT.

An estimate real symbols  $\tilde{a}mn$  is thus obtained from the symbols  $\tilde{y}_{m,n}$  resulting from the FFT.

After parallel-serial conversion of the real symbols estimated for each subcarrier, the symbols are converted into bits, in accordance with the selected transmission constellation.

Thus, the principle of TR can advantageously eliminate the intrinsic interferences terms generated by the use of the OFDM/OQAM modulation, including MIMO system.

### 4. SIMULATIONS RESULTS

In this section, we provide the simulation results of the proposed SISO-OFDM/OQAM system and Spatial Data Multiplexing MIMO-OFDM/OQAM with TR previously presented with two transmit antenna and one receive antenna.

Our simulations have been carried out with sampling frequency fs=10 MHz; FFT size M=1024; QPSK modulation is used; Prototype filter IOTA4 and TFL1 is used; 3paths with Power profile (in dB):-0,-3,-2.2 and Delay profile ( $\mu$  s): 0, 0.2527, 0.32 and finally t e ZF equalization technique is used. The simulations are carried out with a discrete-time signal model and prototype filter of finite length, denoted by L. The first prototype filter is a truncated version of IOTA leading a prototype filter containing L=4M=4096 taps, designated by IOTA4. We also use another prototype filter that results from a direct optimization, with L=M=1024 coefficients, of the time-frequency localization (TFL) criterion [17], designated by TFL1.

As usual, the performance is evaluated by a comparison of the Bit Error Rate (BER) as a function of the SNR ratio.

Figure 5 presents the BER performance comparison between OFDM/OQAM and conventional CP-OFDM systems over multipath channels. Results show that OFDM/OQAM outperforms CP-OFDM. This gain corresponds to the no use of CP.

Figure 6 shows the BER performance comparison between Spatial Data Multiplexing MIMO OFDM/OQAM with TR and Spatial Data Multiplexing MIMO-CP-OFDM system over multipath channels. Simulation results confirm that Spatial Data Multiplexing MIMO-OFDM/OQAM based TR with IOTA4 prototype filter outperforms Spatial Data Multiplexing MIMO-CP-OFDM. But Spatial Data Multiplexing MIMO-CP-OFDM is better than Spatial Data Multiplexing MIMO-OFDM/OQAM based TR with TFL1 prototype filter.

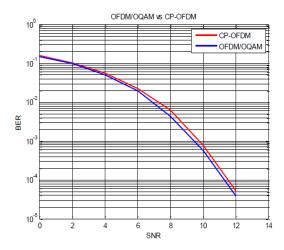


Figure.5. BER performance comparison between OFDM/OQAM and CP-OFDM systems over multipath fading channel in SISO system

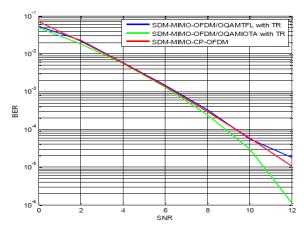


Figure.6. BER performance comparison between Spatial Data Multiplexing MIMO-OFDM/OQAM with TR and Spatial Data Multiplexing MIMO-CP-OFDM system with 2×1 MIMO system

### 5. CONCLUSIONS

This paper addresses the issue of the association of OFDM/OQAM modulation to Spatial Data Multiplexing MIMO system using TR technique. OFDM/OQAM in a SISO system is presented. Spatial Data Multiplexing MIMO-OFDM/OQAM-TR is shown to be very simple as the channel becomes purely real in the frequency domain. The receiver only requires a threshold detector in the case of QPSK symbols. This only comes with a TR prefiltering at the transmitter side.

Simulations results prove that OFDM/OQAM performs better than conventional CP-OFDM thanks to the use of special prototype filter such as IOTA and TFL filter and the no use of cyclic

prefix. Moreover, Spatial Data Multiplexing MIMO-OFDM/OQAM based TR with IOTA prototype filter outperforms the Spatial Data Multiplexing MIMO-CP-OFDM.

### ACKNOWLEDGMENT

This work was supported by Innov'Com Laboratory located at Hig er Sc ool of Communications Technological Park of Communications, 2083, Tunis, Tunisia.

### REFERENCES

- [1] C. Lélé, P. Sio an, R. Legouable, and M. Bellanger "CDMA Transmission wit Complex OFDM/OQAM" EURASIP Journal on Wireless Communications and Networking, Article ID 748063, 12 pages, 2008.
- [2] R. G arsalla and R. Bouallegue "Comparison between MC-CDMA and CDMA OFDM/OQAM systems in presence of MIMO c annel" IJCSI International Journal of Computer Science Issues, Vol. 9, Issue 4, No 3,2012.
- [3] R. G arsalla and R. Bouallegue "MULTI USER DETECTION FOR CDMAOFDM/OQAM SYSTEM COMBINED WITH SPACE TIME CODING » International Journal of Wireless & Mobile Networks (IJWMN) Vol. 4, No. 4, 2012.
- [4] C. Lélé, P. Sio an and R. Legouable "T e Alamouti Sc eme wit CDMA OFDM/OQAM", EURASIP J. Adv. Sig. Proc., vol. 2010.
- [5] H. Lin, C. Lélé, and P. Sio an "A pseudo alamouti transceiver design for OFDM/OQAM modulation wit cyclic prefix", in Signal Processing Advances in Wireless Communications, 2009. SPAWC '09. IEEE 10t Works op, pp. 300 –304.
- [6] M. Renfors, T. I alainen, and T.H. Stitz "A block-Alamouti scheme for filter bank based multicarrier transmission" in Wireless Conference, pp. 1031 –1037, 2010.
- [7] M. Fink "Time Reversal of Ultrasonic Fields Part I Basic Principles." IEEEtran on Ultrasonics, Ferro-electrics, And Frequency Control, 39, 1992.
- [8] G.F. Edelmann, T. Akal, W.S. Hodgkiss, Kim. Seongil, W.A. Kuperman, Hee C un Song "An initial demonstration of underwater acoustic communication using time reversal" IEEE Journal of Oceanic Engineering, vol. 27, no. 3, pp. 602-609, 2002.
- [9] F. Edelmann, H.C. Song, S. Kim, W.S. Hodgkiss, W.A. Kuperman, T. Akal "Underwater acoustic communications using time reversal," IEEE Journal of Oceanic Engineering, vol.30, no.4, pp.852-864, 2005.
- [10] D.Abbasi-Mog adam, V.Vakili "A SIMO one-bit time reversal for UWB communication systems," EURASIP Journal on Wireless Communications and Networking 2012, vol.2012, no.1, pp.1-9.
- [11] Y. Wang, J. Coon "Full Rate Ort ogonal Space-Time Block Coding in OFDM transmission Using Time Reversal," WCNC 2009.pp.1-6.
- [12] B. Wang, Y. Wu, F. Han, Y.H. Yang, , K.J.R Liu "Green Wireless Communications: A Time-Reversal Paradigm," Selected Areas in Communications, IEEE Journal on , vol.29, no.8, pp.1698-1710, 2011.
- [13] R.C. Qiu, Z. C enming, G. Nan, J.Q. Z ang "Time Reversal Wit MISO for Ultrawideband Communications: Experimental Results," IEEE Antennas and Wireless Propagation Letters, vol.5, no.1, pp.269-273, 2006.
- [14] P. Kyritsi, G. Papanicolaou, P. Eggers, A. Oprea "MISO time reversal and delay-spread compression for FWA c annels at 5 GHz," IEEE Antennas and Wireless Propagation Letters, vol.3, no.1, pp.96-99, 2004.

- [15] T.Dubois, M.Crussière, M. Hélard "On t e use of Time Reversal for digital communications with nonimpulsive waveforms," Signal Processing and Communication Systems (ICSPCS), 2010 4th International Conference, pp.1-6.
- [16] T. Dubois, M. Hélard, M. Crussière "Time Reversal in a MISO OFDM system: Guard Interval design, dimensioning and synchronisation aspects »WWRF29, Berlin, Germany 2012.
- [17] T.Dubois, M.Hélard, M.Crussière, C.Germond "Performance of time reversal precoding technique for MISO-OFDM systems" EURASIP Journal on Wireless Communications and Networking 2013.
- [18] B. Le Floch, M. Alard and C. Berrou "Coded Orthogonal Frequency Division Multiplex", Proceedings of the IEEE, Vol. 83, pp. 982-996., 1995.
- [19] P. Siohan, C. Siclet and N. Lacaille "Analysis and design of OFDM/OQAM systems based on filterbank theory", IEEE Transactions on Signal Processing 2002, Vol. 50(5), pp. 1170-1183.
- [20] C.Lélé " C annel estimation met ods for preamble-base OFDM/OQAM modulation" European Wireless 2007.
- [21] J. Bibby, H. Toutenburg "Prediction and Improved Estimation in Linear Models", Wiley, New York
- [22] S. Alamouti "A simple Transmis Diversity Tec nique for Wireless Communications", IEEE, Journal of Selected Areas Communication, 1998, n°16, pages 1451-1458.
- [23] V .Tarok "Space-time block codes from ort ogonal designs", IEEE Transactions on Information Theory 1999, vol. 45.

#### Authors

**Ilhem BLEL** received the Engineering Degrees from the High School of Communications of Tunis (SUP'COM) in 2007. In Juin 2009, she received the master degree on electronic and telecommunications systems from National Engineer School of Monastir (ENIM). Since January 2009, she has worked as a university assistant in the high Institute of Mathematic and Informatic of Monastir (ISIMM). She is currently working toward the Ph.D. degree in Telecommunications systems at the High School of Communications of Tunis in



Innov'Com laboraotory.

Ridha BOUALLEGUE received the Ph.D degrees in electronic engineering from the National Engineering School of Tunis. In Mars 2003, he received the Hd.R degrees in multiuser detection in wireless communications. From September 1990 he was a graduate Professor in the higher school of communications of Tunis (SUP'COM), e as taug t courses in communications and electronics. From 2005 to 2008, he was the Director of the National



engineering school of Sousse. In 2006, he was a member of the national committee of science technology. Since 2005, he has been the Innov'COM laboratory researc in telecommunication Director's at SUP'COM. From 2005, he served as a member of the scientific committee of validation of thesis and Hd.R in the higher engineering school of Tunis. His current research interests include wireless and mobile communications, OFDM, space-time processing for wireless systems, multiuser detection, wireless multimedia communications, and CDMA systems.