Attribute oriented induction with star schema

Spits Warnars H.L.H

Department of Computing and Mathematics ,Manchester Metropolitan University John Dalton Building, Chester Street, Manchester M1 5GD, United Kingdom s.warnars@mmu.ac.uk, Telp. +44 (0)161 247 1779, fax: +44 (0)161 247 6831

Abstract :

This paper will propose a novel star schema attribute induction as a new attribute induction paradigm and as improving from current attribute oriented induction. A novel star schema attribute induction will be examined with current attribute oriented induction based on characteristic rule and using non rule based concept hierarchy by implementing both of approaches. In novel star schema attribute induction some improvements have been implemented like elimination threshold number as maximum tuples control for generalization result, there is no ANY as the most general concept, replacement the role concept hierarchy with concept tree, simplification for the generalization strategy steps and elimination attribute oriented induction algorithm. Novel star schema attribute induction is more powerful than the current attribute oriented induction since can produce small number final generalization tuples and there is no ANY in the results.

Keywords : Data Mining, attribute oriented induction, characteristic rule, concept hierarchy, concept tree

1. Introduction

DBLearn is a prototype data mining system which developed in Simon Fraser University integrates machine learning methodologies with database technologies and efficiently and effectively extracts characteristic and discriminant rules from relational databases (Han et al. 1994; Han, Fu and Tang 1995a). Since 1993 DBLearn have led to a new generation of the system call DBMiner with the following features:

- (1) Incorporating several data mining techniques like attribute oriented induction, statistical analysis, progressive deepening for mining multiple-level rules and meta-rule guided knowledge mining (Han et al. 1996) data cube and OLAP technology (Han et al 1997).
- (2) Mining new kinds of rules from large databases include multiple level association rules, classification rules, cluster description rules and prediction.
- (3) Automatic generation of numeric hierarchies and refinement of concept hierarchies.
- (4) High level SQL-like and graphical data mining interfaces.
- (5) Client server architecture and performance improvements for larger application.
- (6) SQL-like data mining query language DMQL and Graphical user interfaces have been enhanced for interactive knowledge mining.
- (7) Perform roll-up and drill-down at multiple concept levels with multiple dimensional data cubes.

DBMiner had been developed by integrating database, OLAP and data mining technologies (Han et al. 1997) which previously called DBLearn have database architecture as shown in figure 1. Concept hierarchy is stored as a relation in the database

provides essential background knowledge for data generalization and multiple level data mining. Concept hierarchy can be specified based on the relationship among database attributes or by set groupings and be stored in the form of relations in the same database (Han et al. 1996). Concept hierarchy can be adjusted dynamically based on the distribution of the set of data relevant to the data mining task and hierarchies for numerical attributes can be constructed automatically based on data distribution analysis (Han et al. 1996).



Figure 1. DBMiner database architecture

2. Problem Definition

Attribute oriented induction has a weakness where it only provides a snapshot of the generalized knowledge and not a global picture and global picture in attribute oriented induction can be revealed by trying different thresholds repeatedly. As result by setting different thresholds will obtain different sets of generalized tuples and using different thresholds repeatedly is a time consuming and tedious work (Wu et al 2009). Based on this weakness a novel approach for attribute induction has been proposed where thresholds number as a control for maximum number of tuples of the target class in the final generalized relation will no longer be needed and will be replaced with group by operator in sql select statement.

In the proposed star schema attribute induction the role of concept hierarchy will be substituted by concept trees where concept tree as concept hierarchy simplification (Cheung et al. 2000) and represent taxonomy of concepts of the values in an attribute domain (Han et al, 1992; Han et al, 1995b). Figure 2 show star schema database architecture for attribute induction, where amount of concept tree table will depend on how many concept tree which is degraded from concept hierarchy. In other word the amount of concept tree table will represent the amount of concept tree.

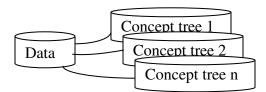


Figure 2. Star schema attribute induction database architecture

In current attribute oriented induction, query is processed with SQL-like data mining query language DMQL in the beginning process for collecting the relevant set of data by processing a transformed relational query, generalizes the data by attribute oriented induction and then presents the outputs in different forms (Han et al. 1996). In the star schema attribute induction query process is not just only prepare for collecting the relevant set of data in the beginning but query process will be enhanced to generalizes the data by attribute oriented induction based on the star schema database architecture.

For the next section the novel approach star schema attribute induction will be examined by the implementation the current attribute oriented induction and star schema attribute induction and the examination will just only focus on characteristic rule and using non rule based concept hierarchy. The implementation will be done with Java programming language for making the application and Mysql database for the repository. For convenience, easy to learn and connectivity with current research both of approaches will be implemented with the same data and concept hierarchy based on data example in Cai (1989) and Han et al. (1992). The application will be run on the computer with specification Mobile Intel Pentium 4, 2.20 GHz, 644 MHz and 512 MB of RAM.

3. Data and Concept hierarchy

In this section will declare the data example and concept hierarchy refer to data example from Cai (1989) and Han et al (1992) which will be used for examination characteristic rule between current attribute induction and star schema attribute oriented induction. Table 1 is an example of graduate student data which was adopted from Cai (1989) and Han et al. (1992) and figure 3 is a non rule based concept hierarchy and concept trees all at once which also was adopted from Cai (1989) and Han et al. (1992).

Name	Category	Major	Birthplace	GPA
Anton	M.A.	History	Vancouver	3.5
Anil	M.S.	Physics	Ottawa	3.9
Ayin	Ph.D.	Math	Bombay	3.3
Abdi	Ph.D.	Biology	Shanghai	3.4
Agung	Ph.D.	Computing	Victoria	3.8
Ahing	M.S.	Statistics	Nanjing	3.2

Table 1. Graduate student data

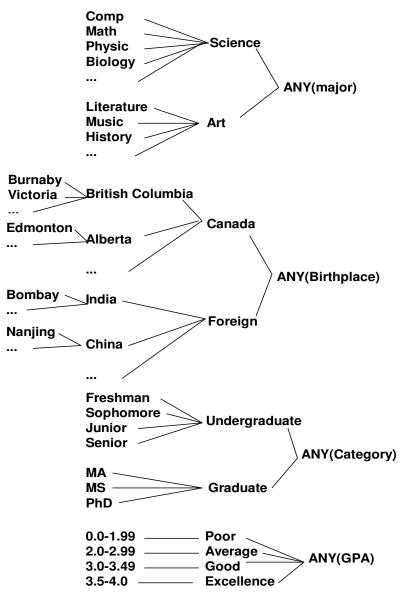


Figure 3. A concept hierarchy table

4. Current attribute oriented induction characteristic rule implementation

In this section will be explained anything regarding with the characteristic rule implementation for current attribute oriented induction where using the current generalization strategy steps (Cai 1989; Han et al 1992) and current characteristic rule algorithm (Cai 1989; Han et al 1992). For doing the generalization there are 8 strategy steps must be done (Han et al. 1992), where step 1 until 7 as for characteristic rule and step 1 until 8 as for classification/discriminant rule. The generalization strategy steps are:

- (1) Generalization on the smallest decomposable components
- (2) Attribute removal
- (3) Concept tree ascension
- (4) Vote propagation
- (5) Threshold control on each attribute
- (6) Threshold control on generalized relations

- (7) Rule transformation
- (8) Handling overlapping tuples

The characteristic rule algorithm for the implementation will refer to Han et al. (1992) where the characteristic rule algorithm itself as the implementation of generalization strategy steps from number 1 until 6 and will be implemented with java program. The database will be used MySQL and the database architecture will have the same architecture like DBMiner database architecture in figure 1 where table graduate student in table 1 will be saved in table data and concept hierarchy in figure 3 will be saved in table concept hierarchy. Table 2 is a structure database for table student and table 3 is a structure database for table concept hierarchy.

Field Name	Туре
Name	Char(20)
Category	Char(15)
Major	Char(15)
Birthplace	Char(20)
GPA	Float

 Table 2. Student structure database

Field Name	Туре
Field1	Char(30)
Field2	Char(30)

Table 3. Concept hierarchy structure database

Threshold number as a control for maximum number of tuples of the target class in the final generalized relation (Han et al, 1992) in many ranges will be input in running program as an experience. Figure 4 shows the result when the program was run by inputting generalization threshold with 1. Figure 5 shows the result when the program was run by inputting generalization threshold with 2, but the final generalization result did not fulfill the generalization strategy step for threshold control on generalized relations where the number of tuples of a generalized relation in the target class is larger than the generalization threshold value, then further generalization should be performed (Han et al.,1992). Further generalization will be done based on selected attributes and merging of identical tuples and the size of generalization relation will be reduced (Han et al,1992). In target class generalization result, except vote attribute the other 3 attributes which have generalization in concept hierarchy will be used as selected attribute for further generalization.

Figure 6 as a result where major attribute as a selected attribute for further generalization. Figure 7 as a result where birthplace attribute as a selected attribute for further generalization, but because the number of tuples still greater than generalization threshold then the number of tuples will be reduced by unioning based on selected other attributes. Figure 8 as the result where the unioning based on major attribute and figure 9 as the result for unioning based on GPA attribute. Figure 10 as a result where GPA attribute as a selected attribute for further generalization, but because the number of tuples still greater than generalization threshold then the number of generalization threshold then the number of tuples attribute as a selected attribute for further generalization, but because the number of tuples still greater than generalization threshold then the number of tuples will be reduced by unioning based on selected other attributes. Figure 11 as the result where the unioning based on birthplace attribute.

	Start : 12:29:26:781 Finish : 12:29:26:911 Time : 130	ogical Formula Quit	Logi	
				abel Generalizaton
Tabel Generalizaton major	Vote	GPA	birthplace	maiar

Figure 4. Characteristic rule for current attribute oriented induction program with generalization threshold = 1

Category Graduate		acteristic Rule	Generalization 2 Start : 12:32:05:920 Finish : 12:32:05:970	Threshold
abel Generalizaton	L		Time : 50	
abel Generalizaton major	birthplace	GPA	Time : 50	
	birthplace Canada	GPA Excellent		
major				

Figure 5. Characteristic rule for current attribute oriented induction program with generalization threshold = 2

Category Graduate		acteristic Rule ical Formula	Generalization Thresh 2 Start : 12:32:05:920
		Quit	Finish : 12:32:05:970
Tabel Generalizaton	i		Time: 50
		GPA	Time : 50
Tabel Generalizaton major	birthplace	GPA Excellent	

Figure 6. Characteristic rule for current attribute oriented induction program with generalization threshold = 2 and further generalization on major attribute

Category Graduate	•		cteristic Rule	Generalization TI 2 Start : 13:10:04:657	nreshold
			Quit	Finish : 13:10:04:757	
abal Canazalizatan				Time : 100	
abel Generalizaton major	bii	thplace	GPA	Time : 100]
	bii	thplace	GPA Excellent		
		thplace		Vote	

Figure 7. Characteristic rule for current attribute oriented induction program with generalization threshold = 2 and further generalization on birthplace attribute

ategory Graduat	• •		teristic Rule al Formula	Generalization Threst 2 Start : 13:18:19:178	hola
			Quit	Finish : 13:18:19:268 Time : 90	
ahel Generalizator					
abel Generalizator major		place	GPA	Vote	
		place	GPA {Excellent.Good}	Vote 5	

Figure 8. Characteristic rule for current attribute oriented induction program with generalization threshold = 2, further generalization on birthplace attribute and unioning on major attribute

Category Graduate	-		icteristic Rule	2	alization Threshold
		Quit		Start : 13:19:3 Finish : 13:19:3	
				Time : 90	GPA
Tabel Generalizaton major		thplace	GPA	Vo	te
	0.5.15.7		Excellent	3	
{Science,Art}	ANY		Excenent	V	

Figure 9. Characteristic rule for current attribute oriented induction program with generalization threshold = 2, further generalization on birthplace attribute and unioning on GPA attribute

Category Graduate	-	Chara	cteristic Rule	Generalizatio	on Threshold
		Logical Formula		2 Start : 13:29:41:218	
			Quit	Finish : 13:29:41:269	
				Time : 51	
abol Constalizator					
abel Generalizaton major	bir	thplace	GPA	Vote	
	bir Canada	thplace	GPA ANY	Vote	
		thplace			7

Figure 10. Characteristic rule for current attribute oriented induction program with generalization threshold = 2 and further generalization on GPA attribute

	Lo	gical Formula Quit	2 Start : 13:29:41:218 Finish : 13:29:41:269
bel Generalizaton			Time : 51

Figure 11. Characteristic rule for current attribute oriented induction program with generalization threshold = 2, further generalization on GPA attribute and unioning on major attribute

Characteristic ru	le with concept hi	ierarchy as table		
Category Graduat	e 🔻 🖸	Characteristic Rule Logical Formula Quit	Genera 2 Start : 13:31: Finish : 13:31:	
Tabel Generalizato	1		Time: 40	birthplace 🔻
major	birthplac	e GPA	Vo	ite
{Science,Art}	Canada	ANY	3	
Science	Foreign	ANY	3	

Figure 12. Characteristic rule for current attribute oriented induction program with generalization threshold = 2, further generalization on GPA attribute and unioning on birthplace attribute

Figure 13 shows the result when the program was run by inputting generalization threshold with 3 and Figure 14 shows the result when the program was run by inputting generalization threshold with 4 but because the final generalization result did not fulfill the generalization strategy step for threshold control on generalized relations where the number of tuples of a generalized relation in the target class is larger than the generalization threshold value, then further generalization should be performed (Han et al.,1992). The same as before further generalization will be done based on selected attributes and merging of identical tuples and the size of generalization relation will be reduced (Han et al.,1992). In target class generalization result, except vote attribute the other 3 attributes which have generalization in concept hierarchy will be used as selected attribute for further generalization.

Figure 15 as a result where major attribute as a selected attribute for further generalization and Figure 16 as a result where birthplace attribute as a selected attribute for further generalization. Figure 17 as a result where GPA attribute as a selected attribute for further generalization, but because the number of tuples still greater than generalization threshold then the number of tuples will be reduced by unioning based on selected other attributes. Figure 18 as the result where the unioning based on major attribute and figure 19 as the result for unioning based on birthplace attribute.

Category Graduate	-	Characteris	tic Rule	Generalization Three	shol
		Logical Fo	rmula	3 Start : 13:32:56:299	
		Quit		Finish : 13:32:56:349	
				Time : 50	
ahol Gonoralizaton					
Tabel Generalizaton major	birthpl	ace	GPA	Vote	
Tabel Generalizaton major Science			GPA ellent	Vote	
major	birthpl		ellent	2 Vote	

Figure 13. Characteristic rule for current attribute oriented induction program with generalization threshold = 3

ategory Graduate	-	Characteristic R		Generalization	Threshold
		Logical Formula		4	
			Quit	Start : 13:34:53:868 Finish : 13:34:53:898	
abel Generalizaton				Time : 30	
abel Generalizaton major	birti	hplace	GPA	Time: 30	
	birti Ontario	hplace	GPA Excellent		
major		hplace			
Science	Ontario		Excellent	Vote	
major Science Science	Ontario China		Excellent Good	Vote	

Figure 14. Characteristic rule for current attribute oriented induction program with generalization threshold = 4

Category Graduate		cteristic Rule cal Formula Quit	Generalization Threshold 4 Start : 13:34:53:868 Finish : 13:34:53:898
abol Conoralizaton			Time: 30
abel Generalizaton		GPA	
abel Generalizaton major	birthplace Ontario	GPA Excellent	Time : 30
major	birthplace		
major ANY	birthplace Ontario	Excellent	Vote 1

Figure 15. Characteristic rule for current attribute oriented induction program with generalization threshold = 4 and further generalization on major attribute

			Finish : 13:45:05:067
abel Generalizaton			Time : 20
major	birthplace	GPA	Vote
)anada	Excellent Good	3
Science F	oreign		

Figure 16. Characteristic rule for current attribute oriented induction program with generalization threshold = 4 and further generalization on birthplace attribute

ategory Graduate	-	Chara	cteristic Rule		Generalization	n Threshold
		Logical Formula			4	
			Quit		: 13:48:59:244 : 13:48:59:274	
abel Generalizaton				Time :	: 30	
abel Generalizaton major	birth	nplace	GPA	Time :	: 30	
	birth Ontario	nplace	GPA ANY	Time :		
major		nplace		Time :		
major Science	Ontario		ANY	1		
Science Science	Ontario China		ANY ANY	1		

Figure 17. Characteristic rule for current attribute oriented induction program with generalization threshold = 4 and further generalization on GPA attribute

ategory (Graduate 💌	Characteristic R	a Sta	Genera 4 rt : 13:48: sh : 13:48:		hold
			Tim	e: 30	major	•
abel Gener	alizaton					
abel Gener major		hplace	GPA	1	Vote	
	bir	hplace Idia},British Columbia}		5	Vote	

Figure 18. Characteristic rule for current attribute oriented induction program with generalization threshold = 4, further generalization on GPA attribute and unioning on major attribute

Category Graduate	-	Chara	cteristic Rule	Genera	alization Thresho	ld
		Logical Formula		4 Start : 13:51:4	46:584	
	[Quit	Finish : 13:51:	46:614	
				Time: 30	birthplace	-
Tabel Generalizaton			- 26	Time: 30	birthplace	•
Tabel Generalizaton major	birth	iplace	GPA		birthplace	
	birth Ontario	iplace	GPA ANY			
		place				
major Science	Ontario		ANY	Vc		

Figure 19. Characteristic rule for current attribute oriented induction program with generalization threshold = 4, further generalization on GPA attribute and unioning on birthplace attribute

Figure 20 shows the result when the program was run by inputting generalization threshold with 5 and Figure 21 shows the result when the program was run by inputting generalization threshold with 6 or more.

ategory Graduate	- Cha	racteristic Rule	Generalization Threshol
	Lo	gical Formula	5 Start : 13:56:04:756
		Quit	Finish : 13:56:04:796
	10		
			Time : 40
abel Generalizaton major	birthplace	GPA	Time: 40
	birthplace Ontario	GPA Excellent	
major			
major Science	Ontario	Excellent	Vote 1
major Science Science	Ontario China	Excellent Good	Vote 1

Figure 20. Characteristic rule for current attribute oriented induction program with generalization threshold = 5

ategory Grad	Jate 💌	Characteristic I	Rule	Generalization Thres
abel Generalizaton		Logical Formu	6 rt : 14:04:34:899	
		Quit		sh : 14:04:34:999
			****	400
		hirthnlace		vote
name	major	birthplace	GPA	Vote
name Anil		Ottawa		
name Anil Ahing	major Physics		GPA 3.9	
name Anil Ahing Anton	major Physics Statistics	Ottawa Nanjing	GPA 3.9 3.2	
	Major Physics Statistics History	Ottawa Nanjing Vancouver	GPA 3.9 3.2 3.5	

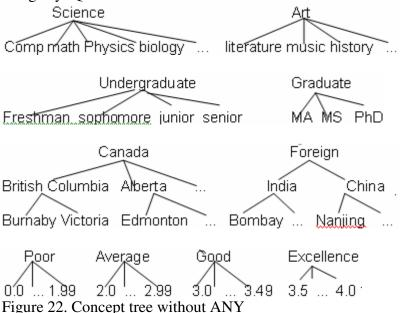
Figure 21. Characteristic rule for current attribute oriented induction program with generalization threshold = 6 or more

5. Star schema attribute induction characteristic rule implementation

In this section will be explained the uniqueness regarding with the characteristic rule implementation for novel approach star schema attribute induction. Star schema attribute induction has uniqueness like:

- (1) Elimination ANY as the most general concept.
- (2) Replacement the role concept hierarchy as saving generalization background knowledge with concept tree.
- (3) Elimination threshold number as maximum tuples control for generalization result.
- (4) Simplification the generalization strategy steps
- (5) Elimination attribute oriented induction algorithm

Attribute without higher level concept like attribute name will make consequence the attribute will be removed from process learning and there is other possibility to generalize the value to ANY and then remove the attribute (Han et al. 1992; Han et al. 1993) because of ANY or null description does not provide interesting information on the attribute, over generalization rule and lost some valuable information (Cai, 1989). In star schema attribute induction, ANY as the most general concept will be eliminated and figure 22 shows concept tree which is adopted from figure 3 but without ANY as the most general concept. Program implementation will be implemented with java program, using MySQL database and the database architecture as shown in figure 2.



The same like current attribute oriented induction table graduate student in table 1 will be saved in table data and table 2 is a structure database for table student. In current attribute oriented induction the role of concept hierarchy as saving generalization background knowledge will be replaced concept tree in star schema attribute induction. The amount of concept tree tables will depend on the amount concept trees in concept hierarchy. Structure database for each of concept tree table will depend for each of concept tree data type. Next transformation concept tree in figure 22 into structure table database will be explained.

Concept tree for major in figure 22 will be implemented as table hierarchy_major in table 4 as the transformation is explained in figure 23. The lowest level concept tree for

major in figure 22 like comp, math, physics, biology, literature, music and history become the first field name Major and has varchar data type with length 15. The next and the last level concept tree for major in figure 2 like science and art become the next field name StudyProg and have varchar data type with length 15.

Field Name	Туре
Major	varchar(15)
StudyProg	varchar(15)
Table 4. table	e hierarchy_

		Field Name	Туре
Science	Art	Major	varchar(15)
Science		StudyProg	varchar(15)
Comp math Physics biology	literature music history		

Figure 23. Transformation concept tree for Major into table hierarchy_major

For example there are 10 the lowest level concepts from concept tree major in figure 22 which will create 10 records or tuples in table hierarchy_major based on field Major as the first field in table hierarchy_major. Each of record will fill the next field studyprog based on generalization the lowest level concept tree for major. For example the record where the major field was filled with computing will fill the next field studyprog with science because the concept computing as the lowest level concept tree major in figure 22 has generalization into Science concept. As the result table 5 is the data from concept tree for major in figure 22.

Major	StudyProg
Computing	Science
Math	Science
Biology	Science
Chemistry	Science
Statistics	Science
Physics	Science
Music	Art
History	Art
Literal Arts	Art
Literature	Art

Table 5. Records for table hierarchy_major

Concept tree for category in figure 22 will be implemented as table hierarchy_cat in table 6 as the transformation is explained in figure 24. The lowest level concept tree for major in figure 22 like Fresman, Sophomore, Junior, Senior, MS, MA and PhD become the first field name Category and has varchar data type with length 15. The next and the last level concept tree for category in figure 22 like Undergraduate and Graduate become the next field name Study and has varchar data type with length 15.

Field Name Type

Category	varchar(15)				
Study	varchar(15)				
Table 6. tab	le hierarchy_	_cat			
				Field Name	Туре
	Undergredu	oto	Graduate	Category	varchar(15)
	Undergradu		Graduale	Study	varchar(15)
Freshman si	ophomore jun	nior senior	MA MS PhD		

Figure 24. Transformation concept tree for Category into table hierarchy_cat

There are 7 the lowest level concepts from concept tree category in figure 22 which will create 7 records or tuples in table hierarchy_cat based on field Category as the first field in table hierarchy_cat. Each of record will fill the next field Study based on generalization the lowest level concept tree for category. For example the record where the major field was filled with Freshman will fill the next field Study with undergraduate because the concept Freshman as the lowest level concept tree category in figure 22 has generalization into undergraduate concept. As the result table 7 is the data from concept tree for category in figure 22.

Category	Study
Freshman	undergraduate
Sophomore	undergraduate
Junior	undergraduate
Senior	undergraduate
MS	graduate
MA	graduate
PhD	graduate

Table 7. Records for table hierarchy_cat

Concept tree for birthplace in figure 22 will be implemented as table hierarchy_birth in table 8 as the transformation is explained in figure 25. The lowest level concept tree for major in figure 22 like Burnaby, Victoria, Edmonton, Bombay and Nanjing become the first field name Birthplace and has varchar data type with length 15. The next level concept tree for birthplace in figure 22 like British Columbia, Alberta, India and China become the next field name City and has varchar data type with length 20. Different with previous concept trees this concept tree has 3 leveling, the next and the last level concept tree for birthplace in figure 22 like Canada and Foreign become the next field name Country and has varchar data type with length 10. Thus amount of hierarchy leveling in concept tree will decide the quantity fields which will be created. With the previous concept tree, because there are 2 hierarchy leveling then have been created 2 fields for each concept tree and because concept tree birthplace has 3 hierarchy leveling then automatically will be created 3 fields for the table.

Field Name	Туре
Birthplace	varchar(15)
City	varchar(20)



Figure 25. Transformation concept tree for Birthplace into table hierarchy_birth

For example there are 11 the lowest level concepts from concept tree birthplace in figure 22 which will create 11 records or tuples in table hierarchy_birth based on field Birthplace as the first field in table hierarchy_birth. Each of record will fill the next fields based on generalization on concept tree for birthplace. For example the record where the major field was filled with Bombay will fill the next field City with India because the concept Bombay as the lowest level concept tree birthplace in figure 22 has generalization into India concept and last will fill the next and the last field Country with Foreign because the concept India has generalization into Foreign concept. As the result table 9 is the data from concept tree for birthplace in figure 22.

Birthplace	City	Country
Bombay	India	Foreign
Burnaby	British Columbia	Canada
Calgary	Alberta	Canada
Edmonton	Alberta	Canada
Nanjing	China	Foreign
Ottawa	Ontario	Canada
Richmond	British Columbia	Canada
Shanghai	China	Foreign
Toronto	Ontario	Canada
Vancouver	British Columbia	Canada
Victoria	British Columbia	Canada

 Table 9. Records for table hierarchy_birth

Concept tree for GPA in figure 22 will be implemented as table hierarchy_gpa in table 10 as the transformation is explained in figure 26. Different with the previous concept trees, there are a huge range data for hierarchy leveling, for example the generalization for concept Poor come from range value between 0 and 1.99 and there will be 199 values start from 0.00 until 1.99. For making efficiency then we just record first range values and last range values for each of hierarchy leveling and as the result will add one field. Because concept tree GPA in figure 22 has 2 leveling then should be created 2 fields for the table as we agree before that amount of hierarchy leveling decide the quantity fields will be created, but because for efficiency then the concept trees for numeric values will be treated differently (Han and Fu, 1994; Huang and Lin, 1996; Hu; 2003; Hsu, 2004). Efficiency can be made where only 4 records be created with 3 fields rather than with 400 records with 2 fields for the table.

The first field name GPA_start will filled with first range value and has float(3,2) data type, the next field name GPA_fin will filled with last range value and has float(3,2) data type and the last field name range as the same with other concept trees where the highest level before the most general concept ANY is the last field. The field range has varchar data type with length 15.

Field Name	Туре
GPA_start	float(3,2)
GPA_fin	float(3,2)
range	varchar(15)
Table 10. tab	le hierarchy

2.99

		Field Name	Туре
Good	Excellence	GPA_start	float(3,2)
		GPA_fin	float(3,2)
3.0 3.49	3.5 4.0 (range	varchar(15)

Figure 26. Transformation concept tree for GPA into table hierarchy_gpa

Because concept tree GPA in figure 22 handle for numeric value then the amount of created record will not depend on the amount of concept at the lowest level in concept tree, but the amount of concept at the next generalization as efficiency. At the next generalization after the lowest level concept there are 4 concepts, they are Poor, Average, Good, and Excellence. Different with others, handling for numeric value in concept tree will do the specialization where for example the first data at the level after the first low level is Poor and after that specialize into first range value and put in field GPA_start with value 0 and specialize into last range value and put in field GPA_fin with value 1.99 and as well as others. As the result table 11 is the data from concept tree for GPA in figure 22.

GPA_start	GPA_fin	range
0.0	1.99	Poor
2.0	2.99	Average
3.0	3.49	Good
3.5	4.0	Excellent

Poor

n'n

. 1.99

2′N

Table 11. Records for table hierarchy_gpa

As conclusion there are some assumptions for converting concept tree into table database :

- (1) The lowest level concept tree is the first field and the highest level is the last field.
- (2) The amount of hierarchy leveling in concept tree will decide the quantity of fields except for numeric value for efficiency.
- (3) The amount of concept at the lowest level in concept tree will become the amount of records or tuples in table except for numeric value for efficiency.
- (4) For efficiency, handling numeric value in concept tree, the amount of created table record will not depend on the amount of concepts at the lowest level in concept tree, but the amount of concepts at the next generalization.
- (5) The amount of concept tree will decide the amount table of concept tree.

Figure 27 show class diagram the connectivity between table data and concept tree tables as the same like star schema database architecture in figure 2. Refer to Data Warehouse concept, figure 27 will represent as star schema, where student table as fact table and concept tree tables as dimensional tables. As a result multi dimensional concept in Data Warehouse can be applied where data can be roll up and drill down and data can be viewed in multiple dimensions with concept slice, dice and pivot(Chen et al. 1996; Han et al. 1999). Using aggregate count function and Group by operator in sql select statement will represent the roll up process (Gray et al.,1997; Alves and Belo, 2007).

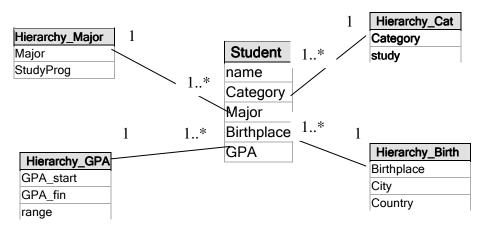


Figure 27. Logical data model star schema attribute induction

Current attribute oriented induction has a weakness where it only provides a snapshot of the generalized knowledge and not a global picture and global picture in current attribute oriented induction can be revealed by trying different thresholds repeatedly (Wu et al 2009). As result by setting different thresholds will obtain different sets of generalized tuples and using different thresholds repeatedly is a time consuming and tedious work (Wu et al 2009). Based on this weaknesses, threshold value as control for maximum number of tuples of target class as learning result is eliminated for star schema attribute induction. Star schema attribute induction does not need control for maximum number of tuples where target class as learning result will be created based on group by operator in sql select statement.

In current attribute oriented induction there are 8 generalization strategy steps as mentioned before and for characteristic rule start from step 1 until 7 they are :

(1) Generalization on the smallest decomposable components

- (2) Attribute removal
- (3) Concept tree ascension
- (4) Vote propagation
- (5) Threshold control on each attribute
- (6) Threshold control on generalized relations
- (7) Rule transformation

But in star schema attribute oriented induction there are simplification where the generalization strategy steps just only have 3 steps they are :

(1) Generalization on the smallest decomposable components

(2) Rule transformation

Step 1 in current attribute induction is generalization on the smallest decomposable components where has meaning the generalization should be performed on the smallest decomposable components or attribute of a data relation (Han et al. 1993) or relevant to the learning request (Han et al. 1995b). The process for step 1 in current attribute oriented induction is done by relational query as the implementation of learning task and the same in star schema attribute induction the relational query will prepare the relevant learning request. The next sql statement is the query which is run in java program implementation characteristic rule for star schema attribute induction.

select hierarchy_major.studyprog,hierarchy_birth.country,hierarchy_gpa.range,

count(hierarchy_gpa.range) as uu
from student, hierarchy_cat, hierarchy_major, hierarchy_birth, hierarchy_gpa
where hierarchy_cat.study=""+cmbcategory.getItemAt(cmbcategory.getSelectedIndex())

and student.major=hierarchy_major.major and student.birthplace=hierarchy_birth.birthplace and student.category=hierarchy_cat.category andstudent.gpa>=hierarchy_gpa.gpa_start and student.gpa<=hierarchy_gpa.gpa_fin

group by hierarchy_major.studyprog,hierarchy_birth.country,hierarchy_gpa.range

Step 2 in current attribute induction is attribute removal where in star schema attribute induction does not need attribute removal where each of selected attribute will be selected in select statement if there is relation with concept tree table and by other words only attribute in data table which has relation with concept tree table will be selected in select sql statement.

Step 3 in current attribute induction is concept tree ascension where in star schema attribute induction does not need concept tree ascension because selection attributes in select sql statement just only based on attribute which has relation with concept tree table then selection attributes in select sql statement just only for the last field in concept tree table where having role as a highest concept level in concept tree. By choosing the last field in concept tree table for selection attributes in select sql statement have intention to produce the final generalization result consist only small number of tuples and can be simple to be transformed into simple logical formula (Han et al. 1992). By choosing not the last field in concept tree table will produce the huge number tuples of final generalization result. But for multidimensional purpose, choosing not the last field in concept tree table after that will perform drill down process in concept multidimensional.

Step 4 in current attribute induction is vote propagation where vote is accumulated in the generalized relation when merging identical tuples (Han et al. 1992) but in star schema attribute induction vote propagation is accumulated with combination function count() and group by operator in select sql statement.

Step 5 in current attribute induction is threshold control on each attribute, because star schema attribute induction does not has threshold control then this step will be eliminated and the same for step 6 in current attribute induction as threshold control on generalized relations. Step 7 in current attribute induction is rule transformation where both of approaches need this step to transform final generalization result become simple logical

formula. More than that the 8th step generalization strategy will not need anymore because query operation for preparing data learning request has been extended to produce the final generalization result. As a result both of characteristic rule and classification rule in star schema attribute induction will have the same generalization strategy steps.

Because of there is simplification in the generalization strategy steps and elimination threshold control in star schema attribute induction then algorithm for current attribute induction will be eliminated because query operation for preparing data learning request has been extended to produce the final generalization result in star schema attribute induction. Elimination algorithm is not just only for characteristic rule but also for classification rule in star schema attribute induction because both of them have the same generalization strategy steps and have the same query operation formula in preparing data learning request.

Figure 28 is a result when the star schema attribute induction program is run and the result have the same result in figure 13 for characteristic rule in current attribute oriented induction program with threshold value = 3. For making final generalization result become simple and consist only small number of tuples and can be transformed into simple logical formula then unioning will be done based on each of attribute. Figure 29 is a result for unioning on major attribute and figure 30 is a result for unioning on birthplace or GPA attribute. Unioning on birthplace or GPA attribute can have the same result because there is redundant data like birthplace=Canada and GPA=excellent.

haracteristic rule with concept tree as table						
ategory Gra	Graduate 💌		Chara	cteristic Rule	Start : 15:28:40:294	
		Logical Formula		Finish : 15:28:40:334		
			Quit	Time: 40		
Majo	ır	Bir	th place	GPA	Vote	
Majo Art	ir	Bir Canada	th place	excellent	Vote	
	ır		th place		1 2	



tegory Gradua	Graduate 💌		cteristic Rule	Start : 15:29:43:465	
		Logical Formula Quit		Finish : 15:29:43:555 Time : 90	
Maior	Bit	th place	GPA	Vote	
Major Art	Bir	th place	GPA excellent	Vote 1	

Figure 29. Characteristic rule for star schema attribute induction program with unioning on major attribute

ategory Gradua	te 💌	Characteristic Rule		Start : 15:30:45:925
				Finish : 15:30:45:975
			Quit	Time : 50
Major	Bi	rth place	GPA	Vote
{Art.Science}	Canada		excellent	3
				3

Figure 30. Characteristic rule for star schema attribute induction program with unioning on birthplace or GPA attribute.

6. The differentiation

After get the explanation from both of approaches then we will justify the different as for evident for improvement. Based on the results which were run by each of program application then there are some conclusions:

- (1) Current attribute oriented induction program
 - a. Result in generalization threshold = 1 is useless since there are ANY.
 - b. Results in generalization threshold = 2, generalization optional and unioning are not optimal since there are ANY in the results.
 - c. Results in generalization threshold = 3 are not optimal since can not produce the final generalization result which consist small number of tuples.
 - d. Results in generalization threshold = 4 are not optimal since can not produce the final generalization result which consist small number of tuples and since there are ANY in the results.
 - e. Results in generalization threshold = 5 are not optimal since can not produce the final generalization result which consist small number of tuples.
 - f. Results in generalization threshold = 6 or more are useless since there is no generalization.
- (2) Star schema attribute induction program

The results as in figure 29 and 30 show that there is no ANY and produce the small number final generalization tuples.

As mentioned before because ANY or null description does not provide interesting information on the attribute, over generalization rule and lost some valuable information (Cai, 1989) and the final generalization result which consist small number of tuples can be simple to be transformed into simple logical formula (Han et al. 1992) then star schema attribute induction have evidence as more powerful than current attribute oriented induction.

The result for performance benchmark, for each of program has been tested based on produce the same result where for current attribute oriented induction with generalization threshold = 3 will produce as in figure 13 and for star schema attribute induction will produce as in figure 28. Both results in figure 13 and figure 28 have the same results and amount of tuples, attributes dan vote value have the same result as well. Timer as benchmarking will start for each of application when Characteristic rule button is pushed and stop when the result is displayed. Both of application programs had been run on the

computer with specification Mobile Intel Pentium 4, 2.20 GHz, 644 MHz and 512 MB of RAM and for compatibility each of programs had been run when CPU usage is 1%. Test running program show that current attribute oriented induction program and star schema attribute induction program have the same average performance around 60 milliseconds.

But the problem for star schema attribute oriented induction is where the more concept tree than the more concept tree table must be created and the more using many tables for join operation in query operation will decrease the query performance. In other hands in current attribute oriented induction, increasing of concept hierarchy will not decrease the performance significantly.

7. Conclusion

The differentiation between current attribute oriented induction and star schema attribute induction are:

- (1) The amount of concept tree as simplification hierarchy in current attribute oriented induction can be detected by finding records which have the most general point ANY in the attribute but in star schema attribute induction the amount of concept tree can be detected by the amount of concept tree table.
- (2) The most general concept is the null description described as ANY in current attribute oriented induction is recognized in the attribute on concept hierarchy table but in star schema attribute induction there is no the most general concept and as a result there is no ANY in the attribute on concept tree table.
- (3) The background knowledge in current attribute oriented induction is implemented with one table as concept hierarchy table but in star schema attribute induction is implemented with one or more table as concept tree table.
- (4) Control for maximum number of tuples of the target class in the final generalized relation in current attribute oriented induction is limited by threshold number but in star schema attribute induction is limited by group by operator in sql select statement.
- (5) Using query language in current attribute oriented induction just only happen in the beginning process for collecting the relevant set of data by processing a transformed relational but in star schema attribute induction will be enhanced to generalizes the data by attribute oriented induction.
- (6) There are 7 generalization strategy steps for characteristic rule and 8 generalization strategy steps for classification rule in current attribute oriented induction, but in star schema attribute induction have been simplified for just only 2 generalization strategy steps for both of characteristic rule and classification rule.
- (7) Using algorithm in current attribute oriented induction but in star schema attribute induction the algorithm has been eliminated both of characteristic rule and classification rule. This is because query language for preparing data learning request has been extended to produce the final generalization result.

The disadvantages of star schema attribute induction is the more concept trees the more table concept tree must be created and as implication will increase the amount of tables for join operation in sql statement and automatically will decrease query performance.

References

- Alves, R. and Belo, O. (2007), 'Multidimensional Data Mining', SDDI'07 Doctoral Symposium.
- Cai, Y. (1989), 'Attribute-oriented induction in relational databases', Master thesis, Simon Fraser University.
- Chen, M., Han, J. and Yu, P.S. (1996), 'Data Mining: An overview from database perspective', IEEE Trans. Knowledge and Data Eng, 8(6),866-883.
- Cheung, D.W., Hwang, H.Y., Fu, A.W. and Han, J. (2000), 'Efficient rule-based attribute-oriented induction for data mining', Journal of Intelligent Information Systems, 15(2), 175-200.
- Gray, J., Chaudhuri, S., Bosworth, A., Layman, A., Reichart, D. and Venkatrao, M. (1997), 'Data Cube: A Relational Aggregation Operator Generalizing Group-By, Cross-Tab, and Sub-Totals', Data Mining and Knowledge Discovery, 1, 29-53.
- Han, J., Cai, Y. and Cercone, N. (1992), 'Knowledge discovery in databases: An attribute-oriented approach', in Proceedings 18th International Conference Very Large Data Bases, Vancouver, British Columbia, 547-559.
- Han, J., Cai, Y., and Cercone, N. (1993), 'Data-driven discovery of quantitative rules in relational databases', IEEE Trans on Knowl and Data Engin, 5(1), 29-40.
- Han, J. and Fu, Y.(1994), 'Dynamic Generation and Refinement of Concept Hierarchies for Knowledge Discovery in Databases', in Proceedings of AAAI Workshop on Knowledge Discovery in Databases, 157-168.
- Han, J., Fu, Y., Huang, Y., Cai, Y., and Cercone, N. (1994), 'DBLearn: a system prototype for knowledge discovery in relational databases', ACM SIGMOD Record, 23(2), 516.
- Han, J., Fu, Y., and Tang, S. (1995a), 'Advances of the DBLearn system for knowledge discovery in large databases', in Proceedings of the 14th international Joint Conference on Artificial intelligence, 2049-2050.
- Han, J., Cai, Y., Cercone, N. and Huang, Y. (1995b), 'Discovery of Data Evolution Regularities in Large Databases', Journal of Computer and Software Engineering, 3(1), 41-69.
- Han, J., Fu, Y., Koperski, K., Melli, G., Wang, W. and Zaiane, O.R. (1995c), 'Knowledge Mining in Databases: An Integration of Machine Learning Methodologies with Databases Technologies', Canadian Artificial Intelligence Magazine, 38, 4-8.
- Han,J., Fu, Y.,Wang, W., Chiang, J., Gong, W., Koperski, K., Li,D., Lu, Y., Rajan,A., Stefanovic,N., Xia,B. and Zaiane,O.R. (1996), 'DBMiner:A system for mining knowledge in large relational databases', in Proceedings Int'l Conf. on Data Mining and Knowledge Discovery, 250-255.
- Han, J., Chiang, J. Y., Chee, S., Chen, J., Chen, Q., Cheng, S., Gong, W., Kamber, M., Koperski, K., Liu, G., Lu, Y., Stefanovic, N., Winstone, L., Xia, B. B., Zaiane, O. R., Zhang, S., and Zhu, H. (1997), 'DBMiner: a system for data mining in relational databases and data warehouses', In Proceedings of the 1997 Conference of the Centre For Advanced Studies on Collaborative Research, 8.
- Han, J., Lakshmanan, L.V.S. and Ng, R.T. (1999), 'Constraint-based, multidimensional data mining', IEEE Computer, 32(8), 46-50.

- Hsu, C. (2004), 'Extending attribute-oriented induction algorithm for major values and numeric values', Expert Systems with Applications, 27, 187-202.
- Hu, X. (2003), 'DB-HReduction: A Data Preprocessing Algorithm for Data Mining Applications', Applied Mathematics Letters, 16(6), 889-895.
- Huang, Y. (1993), 'Intelligent Query Answering by Knowledge Discovery Techniques', Master thesis, Simon Fraser University.
- Huang, Y. and Lin, S. (1996), 'An Efficient Inductive Learning Method for Object-Oriented Database Using Attribute Entropy', IEEE Transactions on Knowledge and Data Engineering, 8(6),946-951
- Wu, Y., Chen, Y. and Chang, R. (2009), 'Generalized Knowledge Discovery from Relational Databases', International Journal of Computer Science and Network, 9(6),148-153.
- Muyeba,M.K. and Keane,J.A. (1999), 'Extending attribute-oriented induction as a keypreserving data mining method', in Proceedings 3rd European Conference on Principles of Data Mining and Knowledge Discovery, Lecture Notes in Computer science, 1704, 448-455.
- Muyeba, M. (2005), 'On Post-Rule Mining of Inductive Rules using a Query Operator', in Proceedings of Artificial Intelligence and Soft Computing.
- Muyeba, M. and Marnadapali, R. (2005), 'A framework for Post-Rule Mining of Distributed Rules Bases', in Proceeding of Intelligent Systems and Control.